

Product introduction

NBL-W-CO2/CO2 sensor adopts imported sensor chip, which is used to detect the concentration of CO2 in various environments, and has the characteristics of high precision and good stability. The signal transmitter adopts advanced integrated circuit modules, which can output voltage, current and other signals according to the different needs of users. The instrument is small in size, easy to install, and reliable in performance; it adopts proprietary line, which has good linearity, strong load capacity, transmission distance and strong long anti-interference ability. This product can be widely used in the detection of carbon dioxide concentration in office buildings, public places, greenhouses, production plants and other places.

Technical parameter

Measuring range: 0~5000ppm Accuracy: ± (50ppm+3% reading) Resolution: 1ppm Power supply: □ DC 12V-24V Output: □ 4~20mA □ RS485 Cable length: 2.5 Meter Load resistance: current type: RL≤250Ω

NiuBoĽ

Changsha Zoko Link Technology Co., Ltd

Operating temperature: $-10^{\circ}C \sim 50^{\circ}C$ Relative humidity: $0 \sim 100\%$ product weight: 140g Product power consumption: 0.2W

Calculation formula

Current type (4~20mA output): C= (I-4) / 16 × 5000

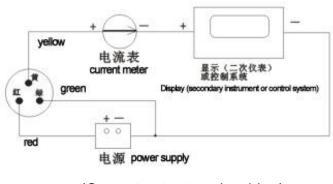
(C is the measured carbon dioxide concentration value (ppm), I is the output current (mA))

Wiring method

- (1) If equipped with the collector produced by our company, directly use the sensor cable to connect the sensor to the corresponding interface on the collector.
- (2) If the transmitter is purchased separately, the matching wire sequence of the transmitter is as follows:

		Output sig	nal
line color		current type	RS485
			communicatio
			n type
Red		V+	V+
Black			
(green)		V-	V-
color			
Yellow		current	А
		signal	
Blue			В

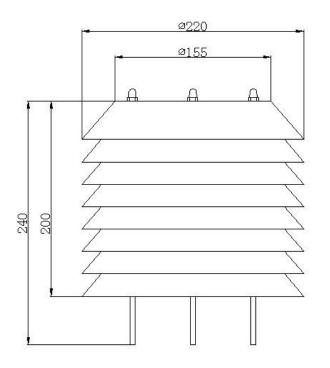
(3) Current type output wiring method:



(Current output mode wiring)

NiuBoĽ

Structure size



MODBUS-RTU communication protocol

─、Serial format

- Data bits 8 bits
- Stop bit 1 or 2 bits
- Check Digit None

Baud rate 9600 The interval between two communications is at least 1000ms

 \equiv 、Communication format

[1] Write the device address

Send: 00 10 Adress CRC (5 bytes)

Returns: 00 10 CRC (4 bytes)

Instructions: 1. The address bit of the read/write address command must be 00.

2. Adress is 1 byte, the range is 0-255. For example: send 00 10 01 BD C0 Return: 00 10 00 7C

Read the device address
Send: 00 20 CRC (4 bytes)
Returns: 00 20 Adress CRC (5 bytes)
Description: Adress is 1 byte, the range

is 0-255

For example: send 00 20 00 68 Returns: 00 20 01 A9 C0

Changsha Zoko Link Technology Co., Ltd

【3】Read real-time data Send: Adress 03 00 00 00 01 XX XX Description: As shown in the figure below:

code	Functional Definition	Remark	
Adress	Station number		
Auress	(address)		
03 function code			
00 00	starting address		
00 01	Reading points		
	CRC check code,		
XX XX	low in the front and		
	high in the back		

return: Adress 03 02 XX XX XX XX Description:

code	Functional Definition	Remark	
Adross	Station number		
Adress	(address)		
03	03 function code		
02 read unit byte			
xx xx	Data (front high and	Hexadecimal	
	back low)	пехачесниа	
XX XX	CRC check code		

For example: send 01 03 00 00 00 01 84 0A Return :01 03 02 01 B4 B9 A3

Note: 01 B4 converted to hexadecimal is 436, after data analysis, the actual CO2 value is 436ppm

Steps to calculate CRC code:

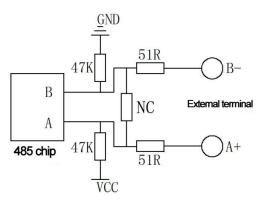
- The preset 16-bit register is hexadecimal FFFF (that is, all 1s). This register is called the CRC register;
- 2. XOR the first 8-bit data with the lower bits of the 16-bit CRC register, and place the result in the CRC register;
- Shift the contents of the register one bit to the right (toward the lower bit), fill the highest bit with 0, and check the shifted out bit after the right shift;
- 4. If the shift out bit is 0: repeat step 3 (shift right one bit again)

If the shift-out bit is 1: XOR the CRC register with the polynomial A001 (1010 0000 0000



- 5. Repeat steps 3 and 4 until the right shift 8 times, so that the entire 8-bit data has been processed;
- Repeat step 2 to step 5 for the next step of 8-bit data processing;
- 7. The CRC register obtained at last is the CRC code;
- 8. When putting the CRC result into the information frame, the high and low bits are exchanged, and the low bits are first.

RS485 circuit



Instruction manual

Wire the sensor according to the instructions in the wiring method, then place it at the position where the carbon dioxide concentration is to be measured, turn on the power supply and the switch of the collector, and the carbon dioxide concentration at the measurement point can be obtained.

Precautions

1. Please check whether the packaging is in good condition, and check whether the product model is consistent with the selection;

2. Do not operate with power on, and power on after the wiring is completed and checked;

3. The length of the sensor line will affect the output signal of the product. Do not arbitrarily change the components or wires that have been soldered when the product leaves the factory. If you need to change it, please contact the manufacturer;

4. The sensor is a precision device, please do not disassemble it by yourself, or touch the surface of the sensor with sharp objects or corrosive liquid, so as not to damage the product;

5. Please keep the verification certificate and qualification certificate, and return it together with the product during maintenance.

troubleshooting

1. During the analog output, the displayed value is obviously too large/small. Please check whether there is oil or other dirt on the sensor housing, and wipe it off with a clean rag;

2. During analog output, the display device indicates that the value is 0 or not within the range. The collector may not be able to obtain information correctly due to wiring problems. Please check whether the wiring is correct and firm;

3. If not for the above reasons, please contact the manufacturer.

Number ing	Power ed	output signal	illustrate		
NBL-W-			Carbon dioxide		
			sensor		
CO2-			(transmitter)		
	12V-24		12V-24V		
	V		Powered		
		A1	4-20mA		
		W2-	RS485		
Example: NBL-W-CO2-12V-A1: Carbon					
dioxide sensor (transmitter)					
12V power supply, 4-20mA current signal					
output					

Selection table



Changsha Zoko Link Technology Co., Ltd

Contact us

Pre-sales consultation: +8618073152920

After-sales service: +8615367865107

Post code: 410000

Email: sales@niubol.com

Web address: http://www.niubol.com

Address: Room 103, Zone D, Houhu Industrial Park, Yuelu District, Changsha City, Hunan Province, China